



Available with modular hanging screen system.




Featuring Sandvik's unique Cl621 Prisec impact chamber (5 patents pending). The Prisec concept enables one base crusher to be configured as either a Primary or Secondary chamber whilst maintaining optimum crushing geometry.

Diagram illustrates the curtain pivot shafts in upper position for primary applications.



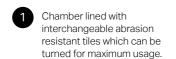
2 Heavy duty fully welded chamber enclosure to withstand the toughest of applications.



Heavy duty 4 hammer rotor with interchangeable hammer configuration.

mer Heavy duty oversized spherical roller bearings for maximum strength and durability.

New patented rotor position and locking device for increased safety. New hammer locking wedges for quicker removal and fitting. New wedge removal tool for safer installation and removal.  ${\it Diagram\,illustrates\,the\,curtain\,pivot\,shafts\,in\,lower\,position\,for\,secondary\,applications.}$ 



 Curtain V block brake adjustment and overload system for maximum protection.



Wedge locking for simple hammer retention.

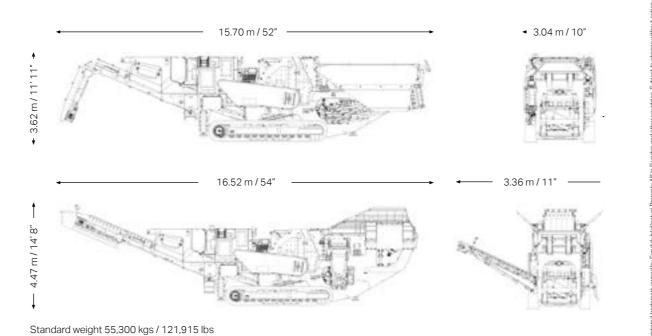
4 2 Heavy duty curtains lined with abrasion resistant Sandvik liners.



## TECHNICAL SPECIFICATIONS

KEY SPECIFICATIONS	Ql442	KEY SPECIFICATIONS	Ql442
Primary feeder		Impactor	Sandvik Cl621 Prisec
Wear resistant lined feeder	1274 mm x 2395 mm /	Feed opening	1360 mm x 800 mm / 54" x 32"
4' 2" x 7' 10" re screen		Hydraulic inlet opening	1360 mm x 1000 mm / 54" x 39"
Wear resistant top deck grizzly apunch plate  Bottom deck mesh	/ 1360 mm x 2160 mm / 4' 6" x 7' 1" 1360 mm x 1730 mm / 4' 6" x 5' 8"	2 aprons	Hydraulic assist
		Maximum feed size	800 mm / 32"
		Engine CAT C13 & C13B Stage 5 / T4F 340 kW / 456 hp T4F 328 kW / 440 hp Tier 3 261 kW / 350 hp	
Pre screen top deck media	40 mm / 1 1/2" punch plate		
Pre screen bottom deck media	20 mm / 3/4" mesh		Tier 3 261 kW / 350 np
Underpan feeder size	1022 mm x 2400 mm / 40" x 94"	— Drive type	Direct wet clutch drive
		Fuel tank	660 litres / 174 USG
		Hydraulic tank	660 litres / 174 USG

Note. All weights and dimensions are for standard units only





The material in this brochure is of general application for information and guidance only, and no representation or warranty is made or given by the manufacturer that its products will be suitable for a customer's particular purpose and enquiry should all be made of the manufacturer to ensure such suitability. Whilst every effort has been made in the preparation of this document to ensure its accuracy, the manufacturer assumes no liability resulting from errors or omissions in this document, or from the or interpretation of the information contained herein. The manufacturer reserves the right to make changes to the information in this brochure and the product design without reservation and without notification to users.



# SANDVIK QI442 HSI IMPACTOR





# Q1442 **HSI IMPACTOR**

KEY SPECIFICATIONS	DATA	
Equipment	Sandvik Cl621 Prisec Impactor	
Feed opening	1360 mm x 800 mm / 54" x 32"	
Maximum feed size	800 mm / 32"	
Engine	CAT C13 & C13B Stage 5 / T4F 340 kW / 456 hp T4F 328 kW / 440 hp Tier 3 261 kW / 350 hp	
Transport dimensions	15,700 m / 52" (l) 3040 m / 10" (w) 3620 m / 11' 11" (h)	
Weight	55,300 kgs / 121,915 lbs	

# HIGH THROUGHPUT

Featuring Sandvik's market leading technology, the QI442 Horizontal Shaft Impactor will offer customers unparalleled flexibility in primary and secondary applications, undoubtedly proving to be the perfect solution for large scale operators.

Its heavy duty chassis has been designed for ease of mobility and yet is able to withstand the toughest of environments. It incorporates the Sandvik Cl621 Prisec impact crusher which is suitable for a wide variety of applications in demolition, recycling and quarrying.

It is available with an optional double deck hanging screen system, which will allow customers an even greater return on investment through the facility to produce accurately sized products for immediate use.

## FEATURES INCLUDE:

- Excellent reduction ratio across a broad spectrum
- Designed for optimum fuel economy and low operating costs
- Direct drive through hydraulic wet clutch
- Overband magnet, pre screen and underpan feeder fitted as standard
- Choice of pre screen media which provides the flexibility to suit any application
- 50°C ambient temperature capability without the need for an oil change

# 2 Cooling fan

 Hydraulically driven cooling fan with auto reverse to back flush dust from

# Power pack

- Emissions compliant engine
- Direct drive through wet hydraulic clutch
- Easy access to engine compartment for service and maintenance
- Ground level drainage points
- Large capacity 660 litre / 174 USG
- diesel tank - Lighting mast and cabinet lights
- My Fleet telematics



### Impactor box

- Sandvik Cl621 Patented design to work in either a primary or secondary application
- Feed opening 1360 x 800 mm / 54 x 32"
- 4 hammer rotor 1150 mm / 45" diameter
- Ceramic hammers fitted as standard
- Variable speed of 563 rpm to 696 rpm
- Tip speed range of 34 to 42 m/s / 112 to 138 ft/s to achieve a wide range of
- product gradations Inlet opening can be raised to clear blockages from the radio remote

# 5 Pre screen

- Heavy duty double deck pre screen Choice of media
- separation Fittled with a pre-screen to ensure maximum scalping capability to increase throughput and reduce wear

- 3 position by-pass chute for ultimate



Reinforced hopper with hydraulically

- Large capacity spring mounted
- Wear resistant liner plates fitted as
- standard - Engine load monitoring regulates the
- feeder speed to reduce blockages and

### 12 Control system (other side of the machine)

Heavy duty fabricated chassis on

 Hydraulic legs for increased stability and servicing capabilities

tracked frame

Main conveyor

standard

Hanging screen system (optional)

1200 mm / 47" wide conveyor with a

discharge height of 4074 mm / 13' 4"

increased clearance for rebar discharge

- Hydraulic raise / lower facility to give

- Overband magnet removes rebar for

recycling and demolition applications

- Dust suppression spray bars fitted as

and dual hydraulic drive

in recycling applications

- Highly efficient belt scraper

- Highly efficient hydraulic and electric system provides ultimate system control
- User friendly PLC control system with colour screen for full automated control

- 500 mm / 20" wide tracks driven by proportional umbilical control
- Radio remote control, proportional tracking as standard



### Steel pipework (other side of machine)

Provides a safe and maintenance-free sealing solution, combined with better heat dissipation



### Underpan feeder

Fitted as standard for maximum belt protection and to reduce spillage



# Natural fines conveyor

- Fitted for removal of fines Belt width 650 mm / 26"
- Discharge height 3084 mm / 10' 1"

### STANDARD FEATURES



Hydraulic raise and lower on the main conveyor



Easy access to the engine compartment





Double deck vibrating pre screen



Vibrating primary feeder



Patented rotor locking and positioning device for increased safety

User friendly PLC control system with colour screen