



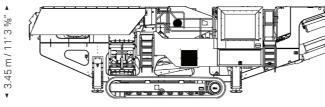
Optional hydraulic breaker arm with hammer and hopper extensions available

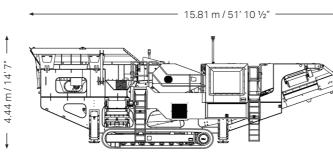


TECHNICAL SPECIFICATIONS

KEY SPECIFICATIONS	DATA	KEY SPECIFICATIONS	DATA
Crusher		Power pack	
Туре	Single Toggle - C12	Engine Stage 3A / Tier 3 CAT C9 Acert	
Feed opening	1200 mm x 750 mm / 47" x 29"	_	Stage 3B / Tier 4i CAT C9.3 Acert Stage 4 / Tier 4 Final CAT C9.3 Acert Stage 4 / Tier 4 Final Volvo D11
Speed	283 rpm	– Engine power 261 kW / 350 hp	
Adjustment type	Hydraulic Wedge		265 kW / 355 hp (Volvo)
Drive	Hydraulic via V Belts	Diesel tank capacity	660 litres / 174 USG
CSS range	50 - 160 mm / 2" - 6 %"	Hydraulic tank capacity	660 litres / 174 USG

- 14.05 m / 46' 1 ¼"






Standard weight 45,233 kg / 99,722 lbs

system as standard 2 Level sensor to optimize feed rate into the crusher (optional)

(3) Heavy duty torque arm and bent axis motor providing a robust drive and easy belt adjustment

(1) Heavy duty shaft and bearings with automatic greasing



4 Jaw guard to withstand heavy forces of ejected material from the jaw

(5) Mn corrugated jaw plates

6 Extended cheek plates to reduce blockages in chamber and add rigidity and strength to crusher feed chute

(7)Bolted mainframe for maximum strength and durability

CONSTRUCTION.SANDVIK.COM





QJ341 JAW CRUSHER ENGINEERING IN MOTION

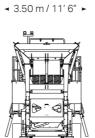


Note. All weights and dimensions are for standard units only





4 2.86 m / 9′ 4 ½″ ►



QJ341 JAW CRUSHER **ENGINEERING IN MOTION**

- Large capacity vibrating variable speed stepped grizzly feeder
- Wear resistant liner plates fitted as standard
- Improved load control system for
- the feeder drive to ensure continuous, uninterrupted crushing

1 Hopper



Wear resistant liner plates (optional)

KEY SPECIFICATIONS	DATA	
Equipment	Single toggle C12 jaw crusher	
Feed opening	1200 mm x 750 mm / 47" x 29"	
Optimum feed size	650 mm ³ / 25.6 inch ³	
Engine	C9 / C9.3 Acert 261 kW / 350 hp D11 Volvo 265 kW / 355 hp	
Transport dimensions	14.05 m / 46′ 1 ¼″ (l) 2.86 m / 9′ 4 ½″ (w) 3.45 m / 11′ 3 %″ (h)	
Weight	45,233 kg / 99,722 lbs	

WORLD LEADING JAW CRUSHER

The QJ341 is the flagship of the range and one of the best selling track mounted jaw crushers in the world ____ today.

The largest in the Sandvik Premium range of jaw crushers, it has been designed to meet the needs of the — operator seeking a high performance mobile jaw crusher which is both reliable and durable. With a large feed opening and unique high crushing speed it is capable of delivering high outputs with excellent reduction ratios.

The powerful jaw crusher is capable of handling the most challenging of quarry applications but equally capable in the recycling segment with its large under-belt clearances and is equipped with a hydraulic raise and lower facility on the main conveyor as standard.

FEATURES INCLUDE:

- Emissions compliant 261 kW / 350 hp engine for powerful cost efficient performance
- Automatic central lubrication system to reduce maintenance time
- 50°C ambient temperature capability without the need for a change of oil
- Reverse crushing action to relieve blockages, crush sticky problematic materials and asphalt
- Jaw level sensor available for optimum regulation of material flow into the crusher
- Designed for optimum fuel economy and low operating costs.






STANDARD FEATURES

Double deck pre-screen

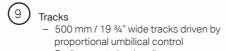




User friendly PLC control system with colour screen



Steel pipework (other side of machine) Provides a safe and maintenance-free sealing solution, combined with better heat dissipation



Radio remote (optional)

- User friendly PLC control system with colour screen for full automated control





Easy access to engine department



Three position by-pass chute



Extended main conveyor for massive stockpiling

Telescopic natural fines conveyor